

2 part split wrap around frame as block profile between two walls, 15ZBsd



VX hinge



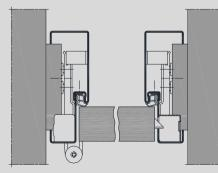
Concealed hinge

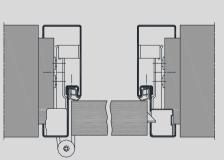


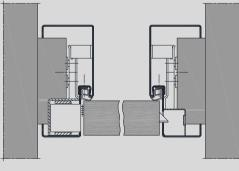
**Timber infill** 

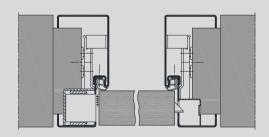


Top-light with tube glazing beads









Version with flush closing door leaf, illustration between two walls.

BOS-ENG-044732-UK September 2016 Subject to technical modification and error.