

## 2 part split wrap around frame as block profile, 15ZBsd

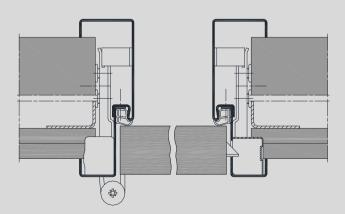


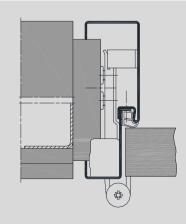
Concealed hinge

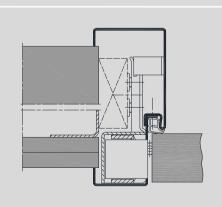


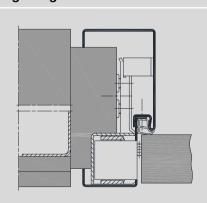


Timber infill To









Version with flush closing door leaf, illustration for stud and brick walls.

BOS-ENG-039827A-UK September 2016 Subject to technical modification and error.